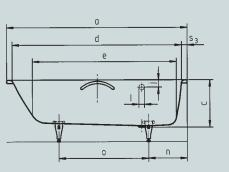
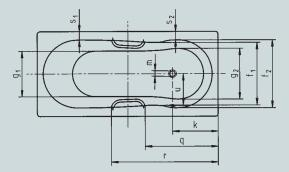
NOVOLA SET NOVOLA SET STAR

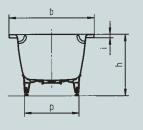
- one-seater bathtub with side overflow
- combi-bathtub suitable for bathing and showering

()

also available with handles







Model no.		261/262
External length	а	1700 mm
External width	b	800 mm
Depth	С	440 mm
Internal length (top)	d	1590 mm
Internal length (bottom)	е	1355 mm
Internal width (top)	f ₁ ; f ₂	590; 640 mm
Internal width (bottom)	g ₁ ; g ₂	420; 470 mm
Height with feet	h	565-590 mm
Height of rim	i	32 mm
Distance top edge to centre of overflow hole	j	67 mm
Distance tub edge (foot) to centre of drain hole	k	425 mm
Diameter of overflow hole	I.	52 mm
Diameter of drain hole	m	52 mm
Distance foot end of tub edge to centre of base	n	365 mm
Distance between the feet	0	800 mm
Max. width of feet	р	470 mm
Distance tub edge (foot end) to where handle starts (Mod. 262)	q	690 mm
Distance tub edge (foot end) to where handle ends (Mod. 262)	r	1005 mm
Width of rim	S ₁ ; S ₂ ; S ₃	80; 80; 55 mm
Distance between centre holes	u	315 mm
Water volume** in litres		155
Anti-slip		Ø 288 mm
Full anti-slip		900 x 300 mm

Subject to technical alterations and tolerances. ** 70 litres displacement on average.

